



Macro update - Renewed lockdowns hampers recovery

Asset Classes	Closing	MTD	YTD
S&P 500	3973	1.82%	7.36%
MSCI EM	1320	-1.48%	1.16%
MSCI World	2805	2.87%	5.06%
MSCI GCC	603	4.40%	9.67%
Oil	63.38	-1.63%	26.71%
Gold	1685	-2.82%	-13.26%
US Treasury Yield	1.740	34bps	83bps

Key Interest Rates	Closing	MTD (bps)	YTD (bps)
LIBOR	0.202	1.7	-3.6
EURIBOR	-0.538	-0.5	0.8
TIBOR	0.069	-1.0	-1.0
SIBOR	0.796	-0.4	-2.0
EIBOR	0.396	6.0	-5.4
HIBOR	0.227	0.0	-10.4

Sovereign CDS	Closing	MTD (bps)	YTD (bps)
Abu Dhabi	50.3	3.7	11.9
Saudi Arabia	70.1	2.9	4.5
Kuwait	50.5	5.3	3.6
Bahrain	206.7	-28.3	-39.8
Oman	291.7	-43.3	-75.5
Turkey	475.1	158.1	171.2

Upcoming Key Event					
02.04.2021	US Unemployment Rate				
08.04.2021	UAE CPI				
15.04.2021	Turkey Central Bank Meeting				
16.04.2021	China GDP 1Q21				
29.04.2021	US GDP 1Q21				

Contacts	
Saif Al Alkeem	Kais Dachraoui, PhD, FRM
Head of Priority Banking, Wealth	Head of Investment
Management and Liabilities	Advisory
saif@adib.com	kais.dachraoui@adib.com

OVERVIEW

March started on a healthy note, as rapid vaccine rollouts worldwide and US fiscal plan to boost the economy dominated the market. This was reflected in developed market safe-haven debt which experienced a massive sell-off, lifting yields from their historic lows. The yield on 10-year Treasury hit a 14month high to 1.77% on higher inflation expectation. Meanwhile, equity markets marked a mixed performance as investors weighed optimism around growth against inflation concerns. The investors vouched on Biden's mass ramp up in infrastructure spending. Moreover, major central banks commitment to keep benchmark interest rates unchanged, citing a rise in inflation would be only transitory, provided another tailwind. The Federal Reserve and Bank of England further maintained their monthly fixed income securities purchases ruling out any near-term tapering. On the contrary, the European Central Bank accelerated the pace of asset purchases for the coming months to contain rising yields but kept the size of its pandemic emergency package untouched. However, tensions over vaccine supplies exacerbated by the third wave of coronavirus induced stricter restrictions and extended lockdowns across several parts of the region, undermining Eurozone's economic recovery prospects.

MACRO BACKDROP

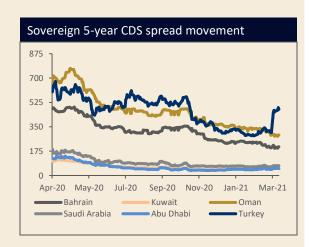
- The US economy remains on track despite some of the data reporting a temporary setback this month. February retail sales (-3.0%), industrial production (-2.2%), and housing starts (-10.3%) came in below expectation due to harsh weather conditions. The manufacturing sector, however, maintained a strong momentum as Markit PMI rose slightly to 59 in March. Also, weekly initial jobless claims for the week ended March 27, unexpectedly rose to 719k from 658k in the previous week, despite signs of labour market improvement.
- The Eurozone economy appeared to show some signs of life in March, despite rising infection caseloads. The flash factory PMI soaring to 62.4 from 57.9. Meanwhile, inflation jumped to 1.3%y/y in March from 0.9%y/y a month ago, reflecting a pick-up in energy and non-processed food prices.

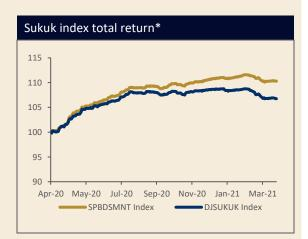
KEY REGIONAL NEWS

- The Kuwaiti government has proposed new amendments to the country's public debt law, including capping borrowing to a maximum of 60% of gross domestic product and removing the cap on maturity limit which was previously at 30 years. Source: Kuwait Local
- The Securities and Commodities Authority made an amendment requiring listed companies in UAE to have at least one woman director on their board. Source: Reuters
- OPEC+ and its allies have agreed to extend oil cuts in April. Also, Saudi Arabia will continue its voluntary oil cut of 1 million barrels per day.
- Dubai launches 'Operation 300bn', to increase the industrial sector's contribution to GDP from AED133bn to AED300bn by 2031. Source: Gulf Business

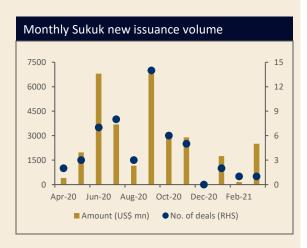


Sukuk - Primary market loses traction as financing need to ease





*rebased to 100 on 1 April 2020



Development in regional CDS market

Turkish investors sentiments witnessed a roller coaster ride in March. On March 18, 2021, the Central Bank of Turkey (CBT) raised the benchmark rate by a whopping 200bps to 19%, beating market expectation of 100bps to curb the rising inflation (15.6% in February 2020 vs. 14.9% in January). This strengthened the Turkish Lira (TRY) to 7.2/\$. However, on March 20, 2021, Turkish President abruptly fired the central bank's chief and replaced him with banker Mustafa Duman who favoured lower rates. Consequently, TRY touched an all-time low of 8.5/\$ and Turkey's 5-year CDS spreads widened drastically by 143bps MTD in March. In the GCC, the recovery in oil prices supported by demand uptick and extension of production cuts in April 2021 supported CDS spreads. Oman 5-year CDS spreads tightened the most by 49bps MTD followed by Bahrain (36bps MTD). While 5-year CDS spreads of Kuwait widened slightly by 5bps, Abu Dhabi by 4bps and Saudi Arabia by 3bps on an MTD basis.

A quiet Sukuk market; Airlines Sukuk performs well

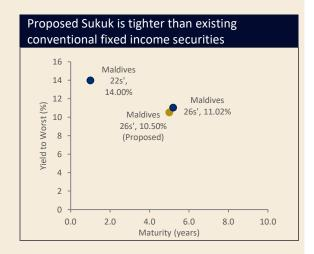
Both S&P Sukuk Mena and Dow Jones Sukuk indices were down marginally by 0.5% MTD and 0.6% MTD in March 2021. The Kingdom of Bahrain 27s' and Dubai Islamic Bank 22s' were the best performers with yield-to-worst (YTW) tightening by 12bp and 11bps, respectively. Also, airline Sukuk performed well with Etihad Airlines 21s' tightening by 12bps and Garuda 23s' by 9bps. On the contrary, Saudi Electric 44s' and Majid Al Futtaim 29s' were the worst performers, widening by 41bps and 38bps, respectively. In March 2021, Islamic Development Bank tapped the primary Sukuk market through its largest-ever Sukuk offering worth \$2.5bn with a profit rate of 1.262% and maturing in 2026.

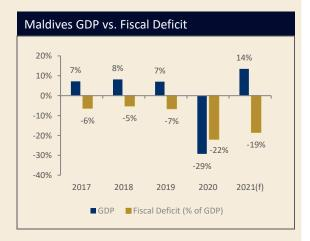
Key developments

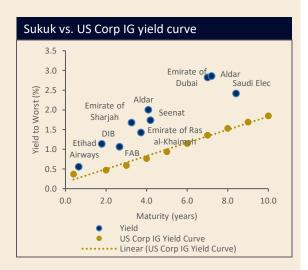
- After posting fifth consecutive annual loss in 2020, Etihad Airways is still
 targeting to become profitable in 2023 despite shedding 33% of the
 workforce and accelerating restructuring plans.
- To diversify income amidst the depressed property sector in the UAE,
 Aldar properties has offered to buy a majority stake in SODIC, one of Egypt's leading real estate company.
- On March 26, 2021, S&P affirms Saudi Arabia's 'A-/A-2 (Stable)' rating
 citing Saudi's economy to return to positive growth in 2021, fiscal
 deficit to narrow and current account to return to surplus based on
 improving global macroeconomic conditions and oil prices.
- DIFC recorded the best historical performance with a 24% increase in the number of active companies to 915.
- Abu Dhabi's Mubadala is interested in buying NMC health care business, the largest healthcare provider in the UAE. Other interested investors include Abu Dhabi state-owned holding company ADQ and Europe's largest private equity firm CVC.



Sukuk - Primary market loses traction as financing needs ease







Government of Maldives

- Maldives is a small island nation, having 90% of its territory covered in water. Tourism, fishing and shipping are the most important sectors of the economy. Tourism represents about 60% of GDP and around 90% of the government revenue comes from tourism and trade tariffs.
- Maldives closed its borders between March-July 2020 to control the spread of coronavirus pandemic. Tourist arrivals fell drastically by 67.4% y/y to 1.7mn in 2020. Consequently, real GDP declined by 52% in 2Q20. However, the drop moderated to 44.2% y/y in 3Q20 mirroring the opening of the country's borders. According to the ministry of finance, real GDP is estimated to have declined severely by 29.3% in 2020.
- Going forward, real GDP is projected to grow by 13.5% in 2021 as tourist arrivals increase. Moreover, Maldives is currently working on economic diversification through expanding the fisheries and agricultural sectors.
- The government has implemented substantial coronavirus relief measures worth MVR2.5bn (4.1% of GDP), resulting in the budget deficit soaring to 21.9% of GDP in 2020 from 6.6% in 2019. Moreover, with high reliance on external borrowing amidst a material decline in tourism receipts and continued debt-funded infrastructure spending, the debt to GDP ratio almost doubled to 115% in 2020 from 62% in 2019. The government forecast the ratio to reach 124% in 2021, as it continues to borrow to cover the fiscal gap. Nevertheless, the government highlights the possibility of debt reduction in the medium term by boosting GDP.
- Maldives has been successful in securing new external financing and also receiving support from international communities through bilateral and multilateral financing. As of February 2021, gross international reserves stood at \$855.7mm, which are sufficient to cover debt servicing obligations worth \$142mm and contingent liabilities related to servicing of government-guaranteed debt worth \$277mm in 2021.
- Moreover, the government has no foreign marketable debt falling due until June 2022, when its outstanding \$250mn international fixed security matures.
- Maldives is making a debut in the capital market by issuing a five-year Sukuk worth \$200mn. The Sukuk was rated B3 by Moody's and the settlement of the issue will be on April 8, 2021. The proceeds from the Sukuk will be utilised in part to fund the tender offer for outstanding \$250mn fixed security maturing in June 2022 and the remainder to fund development projects.
- According to Bloomberg data, the proposed Sukuk is expected to offer a coupon of 9.875% with a YTW of 10.5%, which is tighter than the existing 5.5% 2026s YTW of 11.02%. Given the reflation trade and rotation to pandemic hit sectors amid the possibility of reopening of the economy, we see room for tightening. Also, the higher coupon should provide a cushion against interest rate and duration risks.
- Key risks: subdued recovery in tourism activities; high twin deficit and elevated government debt level; challenging external financing conditions; and high environment as well as climate change risks.



UAE Equities – Building momentum, with recovery in key sectors



*Rebased to 100 on February 28

DFM top five gainers and losers						
Gainers	MTD	Losers	MTD			
DRC	20.0%	ERC	-53.3%			
AMLAK	17.3%	TAKAFULE	-10.3%			
ALRAMZ	14.4%	DNIR	-8.9%			
DIC	10.1%	EMAARDEV	-6.5%			
SALAMA	5.8%	DIB	-5.2%			

ADX top five gainers and losers					
Gainers	MTD	Losers	MTD		
IHC	34.5%	PALMS	-14.5%		
BILDCO	22.9%	ADSB	-13.5%		
UAB	21.7%	AWNIC	-10.0%		
DANA	16.6%	RAKWCT	-10.0%		
NBQ	14.9%	RAPCO	-9.7%		

Abu Dhabi: Best performing regional market YTD

Global equities gained during Mar'21 (as on Mar 30), despite continued high volatility, as optimism over another stimulus in the US, vaccinations progress, and FOMC's projected status quo on policy rates until 2023 offset the growing worries over rising treasury yields, inflation, and risk of reimposition of lockdown measures in some parts across the globe. The UAE equities also closed higher; however, most of the buying momentum was seen in the Abu Dhabi stocks (ADX: +4.4%) while the DFM index was up only 0.3%. We believe steadily rising oil prices, likely economic recovery, and renewed strong foreign buying (+AED85mn in March) supported Abu Dhabi equities during the month. On the other hand, extended delay in the resumption of international travel across the globe, rising interest rates and continued FIIs selling (-AED102mn) kept the Dubai equities in the range. On sectoral basis, Investment & Financial Services (+31.0% for ADX, +6.9% for DFM) led the gainers pack followed by Energy (+10.6% for ADX), Telecommunication (+6.2% for ADX, +3.7% for DFM) and Real Estate (+3.3% for ADX), however, the Banking sector continued to decline (-0.6% for ADX,

-0.8% for DFM). The Banking sector is witnessing pressure on rising concerns over asset quality due to the pandemic. At stocks levels, ETISALAT (+6.2%), DU (+3.7%), ALDAR (+3.6%) and EMIRATES NBD (+3.1%) led the gainers. The ADX average daily volume declined by 9.5% MoM to 147.5mn and volumes decreased 7.6% MoM to 102.8mn on the DFM. For ADX, since the last two months, the index is highly range bounded in between 5,770 - 5,593. Resistance levels are - 6,000, 6,230 & 6,460. Support levels are - 5,573, 5,490 & 5,256. For DFM, the index has faced resistance at 2,807 and started to trade below 50- and 100-SMAs; however, the index is trading above 200-SMA. Support levels are - 2,389, 2,410 & 2,130.

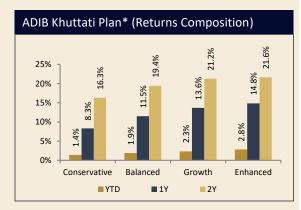
Most read regional company headlines					
ADCB	ADCB acquires \$308mn mortgage portfolio				
EMAAR	Emaar Properties to restart paying dividend				
DAMAC	DAMAC Properties mulls increasing stake in DAMAC Int. Ltd				
TABREED	Tabreed ties up with IFC to invest in Asian markets				
TAQA	TAQA plans to expand its renewables portfolio				
TABREED	Tabreed CEO hints at imminent acquisitions				

Performance of regional markets

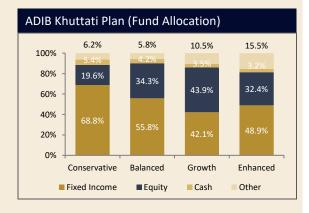
Country		Index changes %		MCap	Volume	Turnover	P/E (x)	P/B (x)	Div Yld
	Last close	1M	YTD	US\$bn	mn shrs	US\$ mn	12M	12M	12M %
Abu Dhabi	5,910.66	4.4	17.2	230.2	157.5	251.1	23.0	1.6	4.6
Dubai	2,558.50	0.3	2.7	75.5	91.4	42.5	21.0	0.9	3.2
Saudi Arabia	9,635.34	5.4	10.9	2,496.3	282.9	2,462.7	36.6	2.3	2.5
Kuwait (All shares)	5,735.76	1.5	3.4	108.1	189.9	114.7	40.2	1.4	3.0
Oman	3,681.38	1.9	0.6	11.7	13.6	4.3	12.1	0.7	5.7
Bahrain	1,454.40	-0.8	-2.4	22.3	1.3	0.5	37.3	1.0	4.1
Qatar	10,381.30	2.3	-0.5	146.4	87.0	80.9	19.3	1.5	2.8



Mutual funds' - Global markets adjusting to rising treasury yields



*Returns closing as on March 03, 2021



Global equity funds regaining momentum

- From our coverage of 31 funds, 13 funds closed in the green on MTD basis (as of Mar 30) mostly from the equity category driven by renewed buying into equities as investors' shifted focus to expected higher demand recovery post vaccinations amid continued favourable fiscal and monetary policy responses, however, concerns over rising treasury yields capped the gains.
- Comgest Growth Europe S "EUR" (EUR) ACC (+5.6% MTD) was the standout performer from our fund's coverage. The positive performance was mainly attributed to the high investment allocation to the Information Technology, Health Care and Consumer Discretionary sectors which performed well.
- Mashreq Al-Islami Income Fund declined (-0.9% MTD). The underperformance can be attributed to the rising treasury yields.

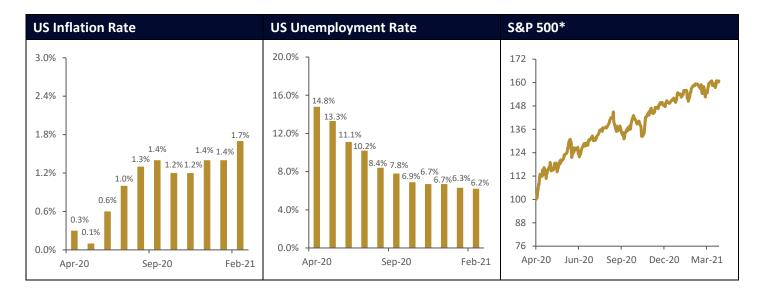
ADIB Khuttati Plan

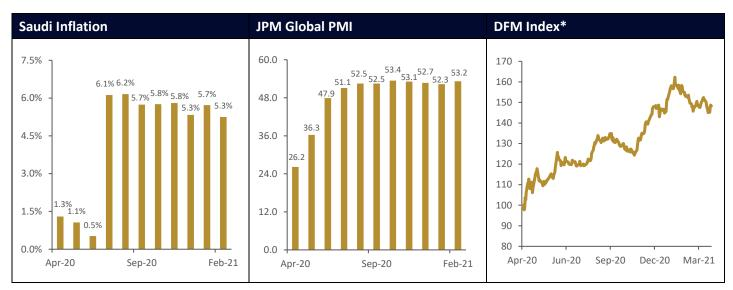
ADIB Khuttati Plan, a multi-asset class saving and investment plan, is bundled with benefits such as transparency, customization, flexibility, and affordability. The plan offers four broad risk options: conservative, balanced, growth and enhanced, enabling investors to achieve their long-term financial objectives within their risk appetite. Under these plans, investment is allocated into three key category choices including Fixed Income Global, Equity Global and Equity Europe, although weights vary across plans in commensurate with the investment policy statement. In terms of return, the Enhanced plan has generated the highest return of 14.8% during the last 1 year followed by growth (+13.6%), balanced (+11.5%), and conservative (+8.3%). In comparison to the benchmark, the Enhanced plan has also earned the healthy excess return of 5.2% while other plans provided excess return in the range of 2.5-3.0%. The outperformance of Enhanced plan can be attributed to the higher exposure to equities with notable allocation towards IT sector which likely performed better than fixed income and other sectors, respectively.

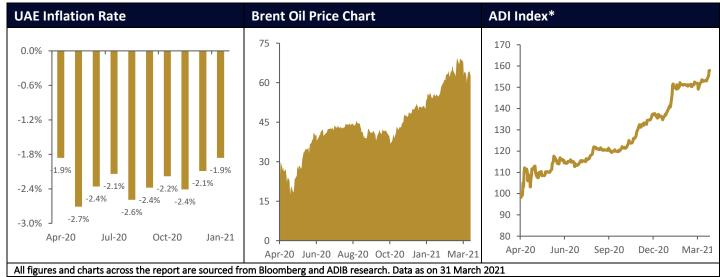
List of mutual funds

Fund names	ISIN	NAV	Currency	MTD	YTD
Comgest Growth Europe S	IE00B4ZJ4634	30.43	EUR	5.59%	4.32%
AlAhli Saudi Trading Equity Fu	AFB007482007	11.79	SAR	4.72%	8.23%
Old Mutual Global Islamic Equi	IE00BYMM2054	15.23	USD	4.67%	9.49%
AlAhli GCC Trading Equity Fund	AFB007482106	1.16	SAR	4.37%	6.52%
AlAhli North America Index Fun	AFB007013901	6.87	USD	3.07%	3.59%
Templeton Shariah Global Equit	LU0792757196	15.17	USD	2.64%	6.76%
Franklin Global Sukuk Fund	LU0923115892	13.55	EUR	2.57%	3.75%
Emirates Global Sukuk Fund Ltd	JE00B5V8LK49	15.72	EUR	2.52%	4.25%
Emirates NBD SICAV - Mena Oppo	LU1060357412	12.24	USD	2.48%	4.74%
Comgest Growth Europe S	IE00B3ZL9H82	26.82	USD	2.29%	0.26%
Emirates NBD SICAV - Mena Oppo	LU1654397329	10.15	USD	2.22%	3.36%









^{*}rebased to 100 on 1 April 2020

DISCLAIMER:

ADIB uses reasonable efforts to obtain information from sources which it believes to be reliable; however, ADIB makes no representation that the information or opinions contained in this publication are accurate, reliable or complete and should not be relied on as such or acted upon without further verification. Moreover, wherever compliance with Shari'a is stated it refers to the general principles and rules of Shari'a as determined and interpreted by the Fatwa and Shari'a Supervisory Board of ADIB.

ADIB accepts no responsibility whatsoever for any loss or damage caused by any act or omission taken as a result of the information contained in this publication. Data/information provided herein is intended to serve for illustrative purposes only and are not designed to initiate or conclude any transaction. In addition, this publication is prepared as of a particular date and time and will not reflect subsequent changes in the market or changes in any other factors relevant to the determination of whether a particular investment activity is advisable. Past performance is not necessarily a guide to future performance and should not be seen as an indication of future performance of any investment activity. The information contained in this publication does not purport to contain all matters relevant to any particular Shari'a compliant investment or financial instrument and all statements as to future matters are not guaranteed to be accurate.

This publication may include data/information taken from stock exchanges and other sources from around the world and **ADIB** does not guarantee the sequence, accuracy, completeness, or timeliness provided thereto by unaffiliated third parties. Moreover, the provision of certain data/information in this publication is subject to the terms and conditions of other agreements to which **ADIB** is a party.

Anyone proposing to rely on or use the information contained in this publication should independently verify and check the accuracy, completeness, reliability and suitability of the information and should obtain independent and specific advice from appropriate professionals or experts.

This publication is provided on a confidential basis for informational purposes only and is not intended for trading purposes or to be passed, disclosed or distributed to any other person or entity in any jurisdiction or country where such use or distribution would be contrary to laws or regulations. It is the responsibility of any person in possession of this publication to investigate and observe all applicable laws and regulations of the relevant jurisdiction. This publication may not be conveyed to or used by a third party without the express consent of **ADIB**. The investor may not offer any part of this publication for sale or distribute it over any medium without the prior written consent of **ADIB** or construct a database of any kind.

None of the content in this publication constitutes a solicitation, offer, opinion, or recommendation by **ADIB** to buy or sell any Shari'a compliant security, or to provide legal, tax, accounting, or investment advice or services regarding the profitability or suitability of any Shari'a compliant security or investment and further does not provide any fiduciary or financial advice.

This publication does not provide individually tailored investment advice and is prepared without regard to the individual financial circumstances and objectives of person who receive it. The appropriateness of a Shari'a compliant investment activity or strategy will depend on the person's individual circumstances and objectives and these activities may not be suitable for all persons. In addition, before entering into any transaction, the risks should be fully understood and a determination made as to whether a transaction is appropriate given the person's investment objectives, financial and operational resources, experiences and other relevant circumstances.

ADIB shall not, directly or indirectly, be liable in any way to you or any other person for any inaccuracies or errors in or omissions from this publication or loss or damage arising from the use of this publication unless except where negligence or misconduct is proven on part of ADIB, shall ADIB be liable to you for actual direct, indirect, incidental, consequential, special, punitive, or exemplary damages even if ADIB has been advised specifically of the possibility of such actual damages, arising from the use of this publication, including but not limited to actual loss of revenue, opportunity, or anticipated profits or lost business.

Data included in this publication may rely on models that do not reflect or take into account all potentially significant factors such as market risk, liquidity risk, and credit risk. **ADIB** may use different Sharia' compliant investments strategies, make valuation adjustments, or use different methodologies to invest its own Shari'a compliant funds based on metrics and models that are not stated in this publication.

The use of this publication is at the sole risk of the investor and this publication and anything contained herein, is provided "as is" and "as available." **ADIB** makes no warranty of any kind, express or implied, as to this publication.

Investment in Shari'a compliant financial instruments involves risks and returns may vary. The value of and profits from your investments may vary because of changes in profit rates, spot foreign exchange rates, prices and other factors and there is the possibility that you may lose the principle amount invested. Before making a Shari'a compliant investment, investors should consult their advisers on the legal, regulatory, tax, business, financial and accounting implications of such investment.

In receiving this publication, the investor acknowledges it is fully aware that there are risks associated with Shari'a compliant investment activities. Moreover, the responsibility to obtain and carefully read and understand the content of documents relating to any Shari'a compliant investment activity described in this publication and to seek separate, independent financial advice if required to assess whether a particular investment activity described herein is suitable, lies exclusively with the investor.

ADIB offers its customers Shari'a compliant investments only that comply with the general principles of Shari'a as determined by the Fatwa and Shari'a Supervisory Board of ADIB.